The United States Bankruptcy Court For The District Of Rhode Island



HOW TO PAY FILING FEES ELECTRONICALLY

ONLINE PAYMENT PROGRAM WITH PAY.GOV

Automated Clearing House (ACH) and/or Debit Card Direct Payment Options

- The Rhode Island Bankruptcy Court is pleased to announce that commencing on April 30, 2020, a new electronic payment method will be available for Self-Represented Parties. This new method is called Automated Clearing House (ACH) Direct Debit and Debit Card payments and is processed through Pay.gov.
- Pay.gov is operated by the U.S. Department of Treasury and is a web-based application that allows you to make online payments to government agencies by electronic check, credit card or debit from your personal or business checking or savings accounts.

- If you choose to pay from a checking or savings account (this process is referred to as "Automated Clearing House" or "ACH"), you will need to select an Account Type and enter the appropriate information for your account including:
 - Financial institution routing number
 - Checking or savings account number and
 - Re-enter account number to confirm
- If you choose to pay via Debit card, you will need to select the Debit option and enter the card payment information.

ONLINE PAYMENTS

- For self-represented parties, you must be able to describe the type of document and the total amount to be paid (e.g., case number, case name, installment payment, \$50.00).
- You will click the <u>Online Payment Form</u> link to pay for the following types of fees using your debit card or via electronic draft from your bank account (ACH):
 - Filing fee for Chapter 7, 13, and 11 **
 - Installment Payment
 - Amended Bankruptcy Schedules **
 - A request for copy(ies) of court documents
 - A request for certified copy of document(s)

** these actions require the filing of a document with the Court.

ADDITIONAL TYPES OF FEES FOR WHICH ONLINE PAYMENTS MAY BE MADE

- Recordings of hearings
- Motion to Reopen Chapter 7 or 13 **
- Conversion 7 to 13 **
- Conversion 7 to 11 **
- Conversion 13 to 7 **
- Conversion 13 to 11 **
- Adversary Proceedings **
- ** these actions require the filing of a document with the Court.
- This online payment program <u>cannot</u> be used for Chapter 13 plan payments to be paid to the trustee.
- This online program may also be used to pay other, less common, fees owed to the Court. <u>Click here</u> for more information about filing fees.
- If you do not know the amount of the fee due or require additional information to make your payment, please contact the Clerk's office at (401) 626-3100, extension 0.

- This Online Payment Program is Not Intended for Use by Registered ECF Users (Attorneys or Limited Filers), with limited exception listed below:
- ECF Filers should continue to make payment of court filing fees directly in ECF when filing a document with the Court.
- The only exception to the above rule is for the following types of requests and related fees:
 - Request for certified copy(ies) of documents
 - Request for copy(ies) of documents
 - Request for record search
 - Request for the reproduction of an audio recording

LIMITED USE OF ONLINE PAYMENT PROGRAM BY REGISTERED ECF USERS



Step By Step Instructions On How To Make Payment Using Pay.Gov Online Payment Program

Online Payment Form

Landing Page withBasic Instructions

Click at bottom right of page: "Continue to the Form"

RIXB Court Filing Fees



efore You Begin Complete Agency Enter Payment Info Review & Submit Confirmation

Form

About this form

Use this form to request and pay for searches, copies, certifications, recordings of hearings, filing fees and pay other fees

ONLY FOR THE USBC, DISTRICT OF RHODE ISLAND.

*****Debtors in PENDING cases: You must pay with a DEBIT card or BANK ACCOUNT (ACH).*****

ECF Registered Users should not use this site, please use ECF for payments.

Accepted Payment Methods:

- Bank account (ACH)
- · PayPal account
- Debit card

With an account you can:

- · See the payments you made since you created an account.
- · Store payment information so you don't have to re-enter it.
- . Copy a form you already submitted the next time you need to make a payment.

To take advantage of these benefits, you can <u>Sign In</u> or <u>Create an Account</u>. To continue as a guest user, click the 'Continue to the Form' button.

Preview Form

Cancel

Need Help?

Contact: Clerks Office

Email: Click to email

Phone:

401-626-3100

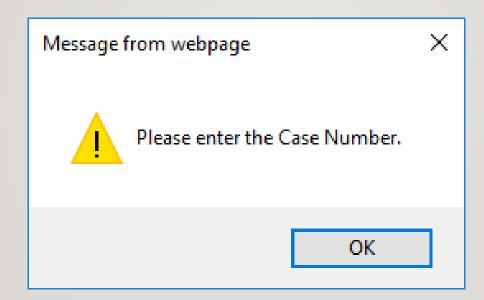
Continue to the Form

Online Payment
Form - Enter Payer
Information, Case
Information And
Description Of Fee
Being Paid

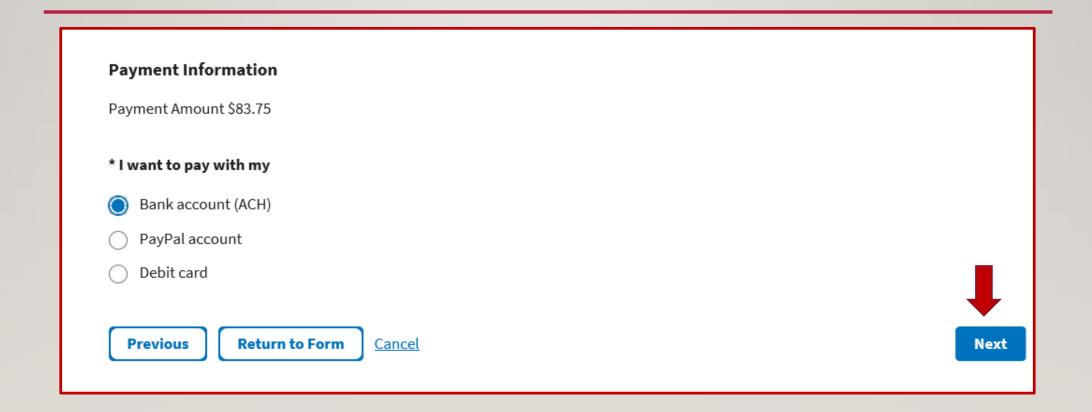
EMAIL IS NEEDED FOR RECEIPT OF PAYMENT




Error Message Displayed If No Case Number is Entered on the Payment Form; Case Number is Needed to Continue



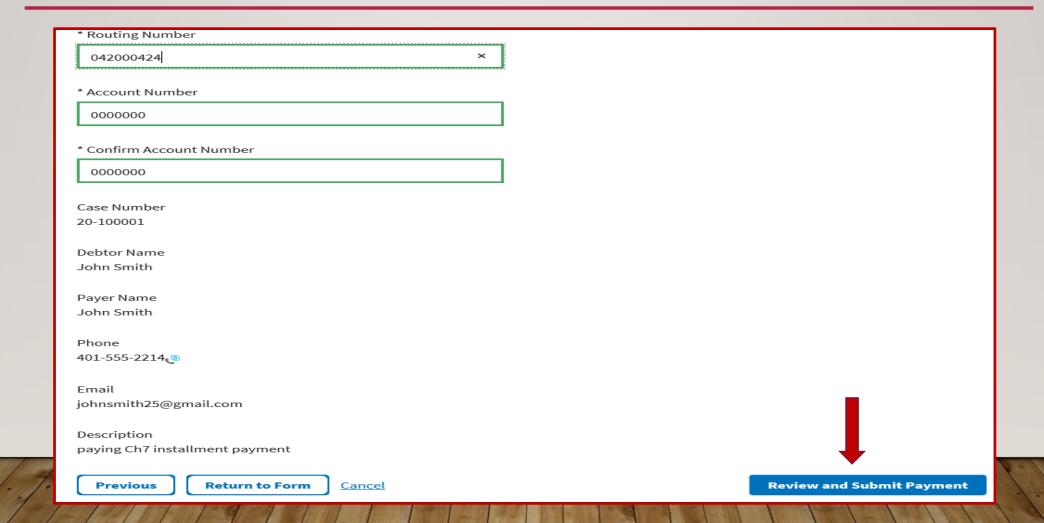
Select Type of Payment From List of Options, e.g. Bank Account (ACH)



Next -- Select Type Of Account – Checking, Savings, Personal or Business



Enter Routing Number And Account Number Information and Confirm



Next, the Payment Information Screen will be Presented

Listing All the Information Inputted

Double Check for Accuracy

Payment Information

Payment Type: Bank account (ACH)

Payment Amount: \$83.75

Payment Date: 04/24/2020

Case_Number: 20-100001

Debtor_Name: John Smith

Payer_Name: John Smith

Phone: 401-555-2214 (§

Email: johnsmith25@gmail.com

Description: paying Ch7 installment payment

Account Information

Account Holder Name: John Smith

Routing Number: 042000424

Account Number: ********0000

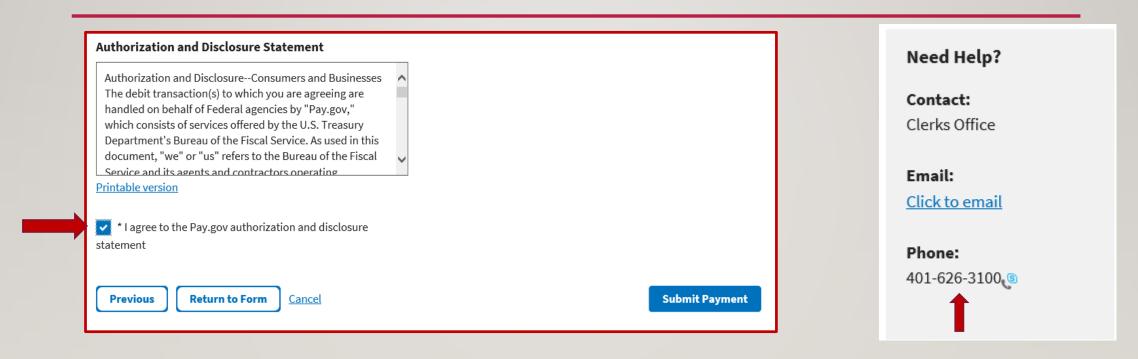
* Email Address:

johnsmith25@gmail.com

* Confirm Email Address:

johnsmith25@gmail.com

Authorization And Disclosure Statement: Check Box To Agree To Authorization



Contact Clerks Office with Questions

Submitted Payment And Tracking Information

Your payment is submitted

You will not be able to access this information once you leave this page. A confirmation email has been sent to johnsmith25@gmail.com.

Because you are not signed in:

This payment will not show in your payment activity. You can sign in or create an account now and Pay.gov will have a record of your payment.

To confirm your payment went through:

Check your bank statement or account on the payment date

For questions or to cancel this transaction:

Contact the federal government agency you paid. Pay.gov is unable to cancel this transaction.

We value your feedback!

Let us know how we did. Complete our short two minute survey.

Tracking Information

Pay.gov Tracking ID: 3FPI2QV0

Agency Tracking ID: 120043307956

Form Name: RIXB Court Filing Fees

Application Name: RIXB Payment Form

Payment Information

Payment Type: Bank account (ACH)

Payment Amount: \$83.75

Transaction Date: 04/22/2020 03:40:15 PM EDT

Payment Date: 04/24/2020

Case Number: 20-100001

Debtor Name: John Smith

Payer Name: John Smith

Phone: 401-555-2214 🕲

Email: johnsmith25@gmail.com

Description: paying Ch7 installment payment

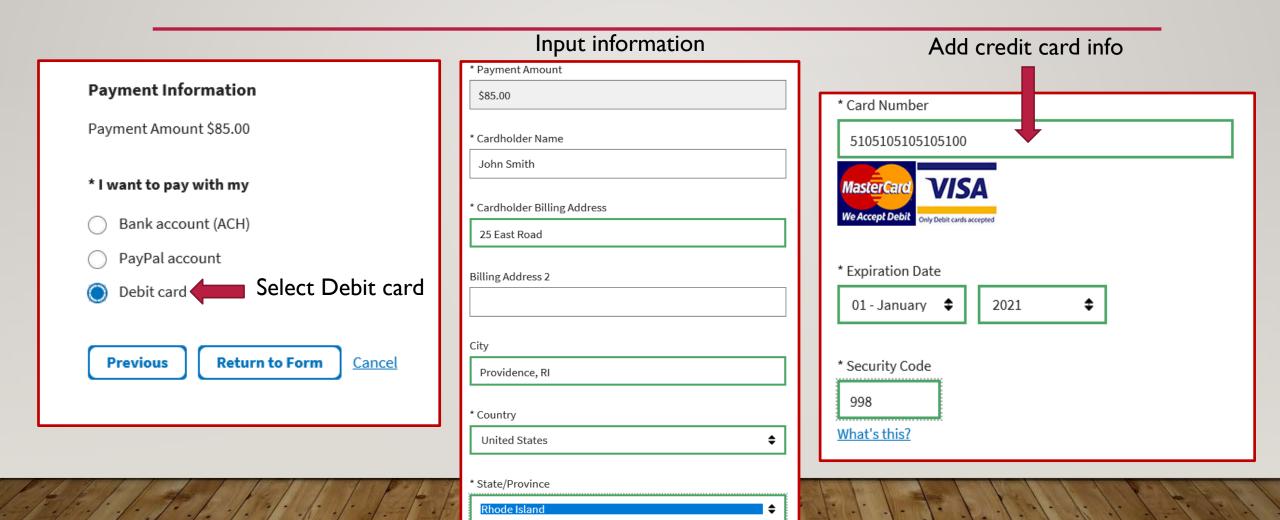
Account Information

Account Holder Name: John Smith

Routing Number: 042000424

Account Number: *********0000

Process If Selection is Payment By Debit Card



Review Payment Information Page for Accuracy

Payment Information

Payment Type: Debit card

Payment Amount: \$85.00

Case_Number: 20-99999

Debtor_Name: John Smith

Payer_Name: John Smith

Phone: 401-552-2214 (§

Email: jsmith25@gmail.com

Description: chapter 7 installment fee

Account Information

Cardholder Name: John Smith

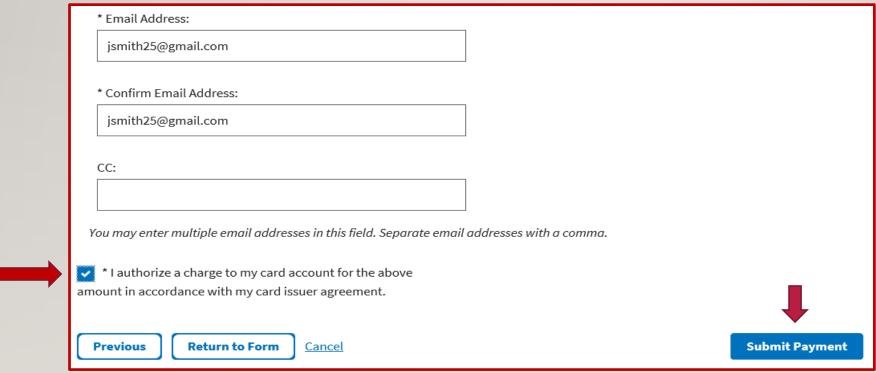
Cardholder Billing Address: 25 East Road

Billing Address 2:

City: Providence, RI

Case Number 20-99999 Debtor Name John Smith Payer Name John Smith Phone 401-552-2214 (8) Email jsmith25@gmail.com Description chapter 7 installment fee **Review and Submit Payment Previous Return to Form** Cancel

Authorization ~ Check Box To Authorize Payment



Need Help?

Contact:
Clerks Office

Email:
Click to email

Phone:
401-626-3100

Contact Clerks Office with Questions

Your Payment Has Been Made Congratulations!

